## Noise Monitoring Result

## Day Time (0700 - 1900hrs on normal weekdays)

Location: M4a - Caseway Bay Community Centre

			Measurement Noise Level			Baseline Noise Level	Construction Noise Level	
Date	Time	Weather	Leq	L10	L90	Leq	Leq	
			Unit: dB(A), (30min)					
30/03/10	15:25	Sunny	71.1	72.5	68.9	68.6	67.5	
08/04/10	16:00	Sunny	74.9	76.4	72.9	68.6	73.7	
13/04/10	10:54	Fine	73.1	74.7	70.2	68.6	71.2	
20/04/10	16:33	Cloudy	73.8	74.9	70.9	68.6	72.2	
27/04/10	17:15	Cloudy	71.9	73.5	69.3	68.6	69.2	

Location: M5b - City Garden

			Measurement Noise Level			Baseline Level	Construction Noise Level		
Date	Time	Weather	Leq	L10	L90	Leq	Leq		
			Unit: dB(A), (30-min)						
30/03/10	16:15	Sunny	65.7	66.8	63.0	-	65.7		
08/04/10	16:50	Sunny	67.2	68.2	64.8	-	67.2		
13/04/10	15:00	Fine	66.6	67.9	64.6	-	66.6		
20/04/10	17:30	Cloudy	67.7	69.4	64.6	-	67.7		
27/04/10	15:50	Cloudy	65.9	67.3	63.5	-	65.9		

#### Noise Monitoring Result

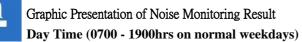
## Restricted Time (1900 - 2300 hrs on normal weekdays and 0700-2300 on holiday)

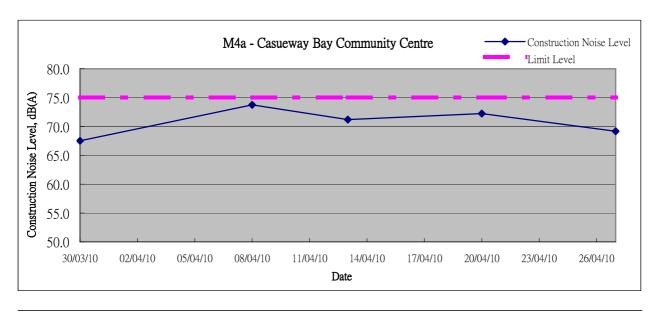
			Measurement Noise Level			Average Noise Level	Baseline Noise Level	Construction Noise Level		
Date	Time	Weather	Leq	L10	L90	Leq	Leq	Leq		
			Unit: dB(A), (5-min)							
	21:35		70.4	72.4	67.6					
30/03/10	21:40	Fine	70.1	71.6	67.4	70.2	66.7	67.6		
	21:45		70.1	72.2	66.3					
	11:30		71.1	73.2	67.5					
05/04/10	11:35	Fine	71.0	72.7	68.2	71.2	66.7	69.2		
	11:40		71.4	73.3	67.8					
	21:50		72.6	74.2	70.5		i i			
08/04/10	21:55	Fine	72.3	74.2	69.9	72.5	66.7	71.2		
	22:00		72.7	74.5	70.4					
	20:13		70.4	72.1	68.0					
13/04/10	20:18	Fine	70.3	82.0	68.0	70.3	66.7	67.8		
	20:23		70.2	71.9	67.4					
	20:40		70.8	72.9	67.9					
20/04/10	20:45	Fine	71.0	73.1	67.3	70.7	66.7	68.6		
	20:50		70.4	72.2	67.1					
	19:00		71.5	72.9	69.2					
27/04/10	19:05	Fine	70.9	72.3	68.8	71.3	66.7	69.4		
	19:10		71.4	73.0	69.2					

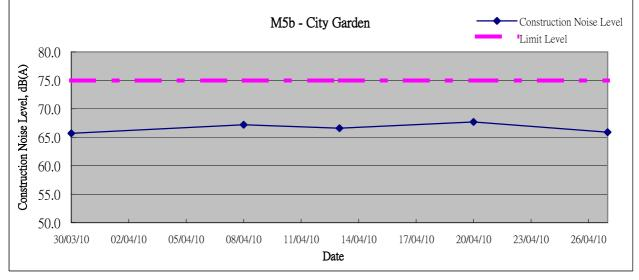
#### Location: M4a - Caseway Bay Community Centre

#### Location: M5b - City Garden

			Measurement Noise Level		Average Noise Level	Baseline Level	Construction Noise Level			
Date	Time	Weather	Leq	L10	L90	Leq	Leq	Leq		
			Unit: dB(A), (5-min)							
	22:21		63.3	64.8	61.3					
30/03/10	22:26	Fine	63.5	65.2	61.3	63.5	-	63.5		
	22:31		63.6	65.5	60.6					
	13:20		64.1	64.5	64.6					
05/04/10	13:25	Fine	65.7	66.2	66.3	63.9	-	63.9		
	13:30		61.8	62.1	61.4					
	22:38	Fine	67.3	69.1	64.9	65.7	-	65.7		
08/04/10	22:43		64.8	66.4	62.4					
	22:48		65.1	67.5	61.9					
	21:02	Fine	63.9	64.9	62.2	64.2	-	64.2		
13/04/10	21:07		63.7	65.2	61.9					
	21:12		65.0	66.7	62.9					
	19:25	Fine	65.2	66.7	63.3	65.8	-	65.8		
20/04/10	19:30		67.9	70.9	63.9					
	19:35		64.3	65.7	62.3					
	19:45	Fine	65.3	66.8	62.9	65.3	-	65.3		
27/04/10	19:51		65.3	66.6	63.0					
	19:57		65.3	66.9	62.5					







# am

